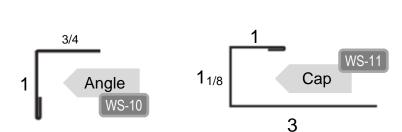
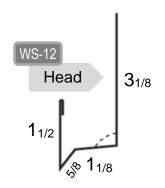
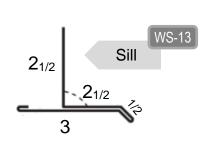
Wall & SOFFIT PANEL











Wall & Soffit metal panel is ideal for wall, soffit, fascia, applications as they have a low profile. This product is a concealed fastened panel, which provide a distinct design for any project. Wall & Soffit panel is an excellent metal profile for civic, commercial, retail, and other institutional projects.

